

# Spelling Strategies

## Sand and Lego

Study the word.





Write the word in the sand with the Lego pieces to make imprints.

## Speed Writing

How often can you

write the word correctly



in one minute?



#### Mnemonics

Making up a "story" to help spell a word.



sad – sally ate dumplings.

#### Syllables/Chunks

Breaking the words into parts.

Clapping the sounds.



jogging

jogg ing

flying

fly ing

returned

re turn ed

## Look for Small Words Inside the Word

about

a, out, bout

teacher

tea, each, her, ache

### Use of Colour

Use a different colour for each letter.

## Different Sizes of Letters

Use different sizes of letters to help remember the letters in the word.



apple – ApPlE

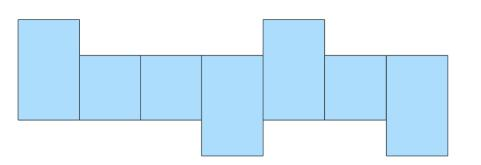


painting - PaInTiNg

### Shapes of Words

Draw the shape of the word.

display



#### In Sand

Or using different materials;

paint, clay, paper.

Using different textures;

sandpaper.



## Visualising

Look at your word.

"Throw" it at the wall.

Can you still "see" it?

Spell it aloud.

# Writing the Word in Fancy Letters

Bubble

cursive

italics

Look Say Cover Write Check



#### Three Times

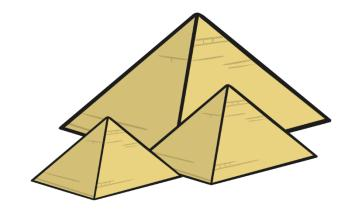
Write the word three times and in different colours.

three three three

#### Pyramid Writing

Write your word in the shape of a pyramid.

d do dog



#### Consonant Circles

Write the word then circle all the consonants.



#### Blue Vowels

aeiou

Write the word then go over each vowel in blue.

believe

#### Words Without Vowels

Write each word with a line instead of each vowel.

Go back later and fill in the missing vowels.

b l v

### Dictionary Race

In small groups, each with a dictionary, each pupil chooses a word for the others to find as quickly as possible.






#### Muddled Letters

Pupils rearrange the letters of words making sure to always start with the original letter.

Get other pupils to correct them.

Yseertyad - yesterday



### Lucky Dip



Pupils take it in turns to take out letters from a bag displaying them in front of them. Carry on until someone can spell one of their words.

## Jigsaw

Teacher chooses a more difficult word. Write the word out 4 times and cut each word up. Pupils have to match the sections together.



ele ph an t e le p hant elep ha nt

#### Word Sort

Pupils have copies of the words that they are learning — one word per card. Clues are read out, pupils have to identify words and place them face down.

5 letters
Double consonant
2 vowels



## The End